

Flu Watch

MMWR Week 33 August 12-August 18, 2012

Summer Edition

South Carolina Department of Health and Environmental Control Division of Acute Disease Epidemiology

Summary1
ILINet2
Positive Confirmatory Tests3
Positive rapid tests4
Hospitalizations and deaths4

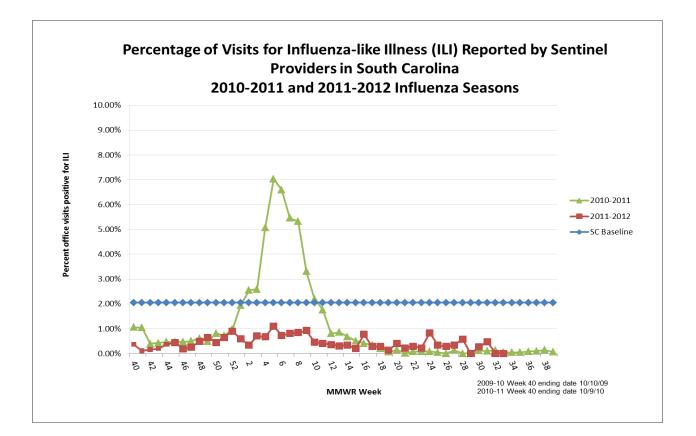
Current influenza activity level: NO ACTIVITY

All data are provisional and may change as new reports are received.

ILI Activity, Positive Confirmatory Tests, Influenza Associated Hospitalizations and Deaths, and Positive Rapid Tests

	Previous week	Current week		Cumulative (10/2/11-8/18/12)
Visits for ILI to ILINet providers (%)	0	0	0	NA
Positive confirmatory tests	1	0	V 1	138
Lab confirmed flu hospitalizations	0	0	0	114
Lab confirmed flu deaths	0	0	0	1
Positive rapid tests	3	7	▲ 4	2570

http://www.scdhec.gov/health/disease/acute/flu.htm



ILI Percentage by Geographic Region

Geographic Region	ILI %	# of Reporters
Upstate-Regions 1 -2	0	4
Midlands-Regions 3-5	0	5
Coastal-Regions 6-8	-	NA



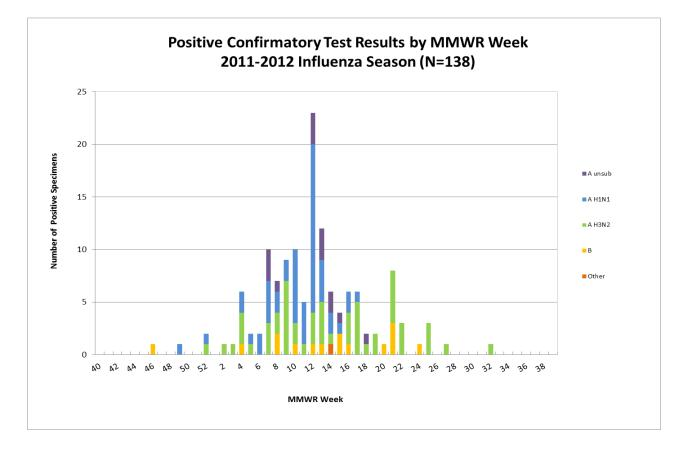
	BOL	Other clinical labs
Number of specimens tested	187	NA
Number of positive tests	100	38
Influenza A unsubtyped		16
Influenza A H1N1	38	11
Influenza A H3N2 [†]	49	7
Influenza B	13	2
Other ^{**}		2

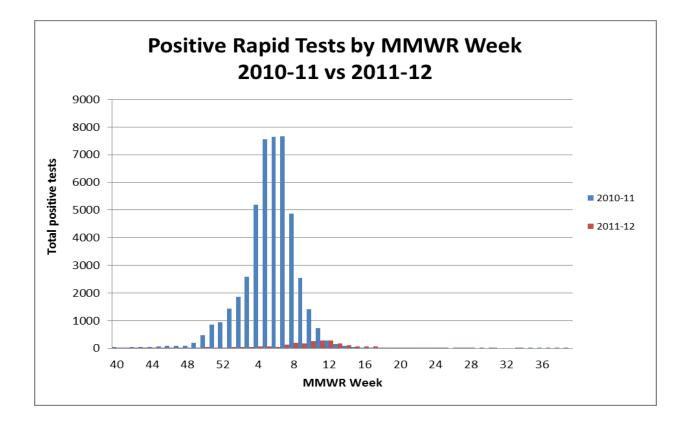
Positive confirmatory influenza test results* Cumulative (10/2/11-8/18/12)

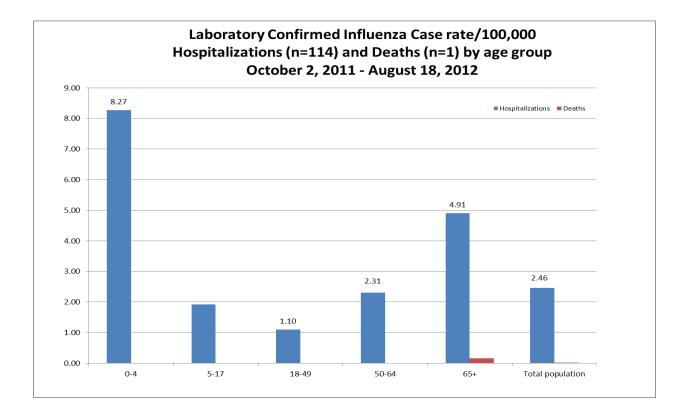
*Includes culture, PCR, DFA, IFA

[†] Indicates seasonal influenza. No cases of variant influenza H3N2 (H3N2v) have been identified in SC.

**Includes one unknown and one influenza A & B coinfection







http://www.scdhec.gov/health/disease/acute/flu.htm

4 | Page