

## Flu Watch

MMWR Week 34 August 19-August 25, 2012

Summer Edition

South Carolina Department of Health and Environmental Control Division of Acute Disease Epidemiology

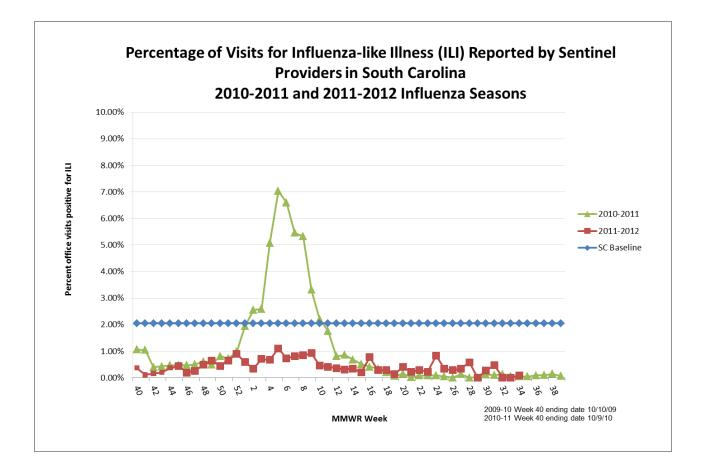
Summary1
ILINet2
Positive Confirmatory Tests3
Positive rapid tests4
Hospitalizations and deaths4

Current influenza activity level: SPORADIC

All data are provisional and may change as new reports are received.

## ILI Activity, Positive Confirmatory Tests, Influenza Associated Hospitalizations and Deaths, and Positive Rapid Tests

	Previous week	Current week		Cumulative (10/2/11-8/25/12)
Visits for ILI to ILINet providers (%)	0	.09	▲ .09	NA
Positive confirmatory tests	0	0	0	138
Lab confirmed flu hospitalizations	0	1	<b>A</b> 1	115
Lab confirmed flu deaths	0	0	0	1
Positive rapid tests	7	9	<b>A</b> 2	2579



ILI Percentage by Geographic Region

Geographic Region	ILI %	# of Reporters
Upstate-Regions 1 -2	0	3
Midlands-Regions 3-5	.16	5
Coastal-Regions 6-8	0	1

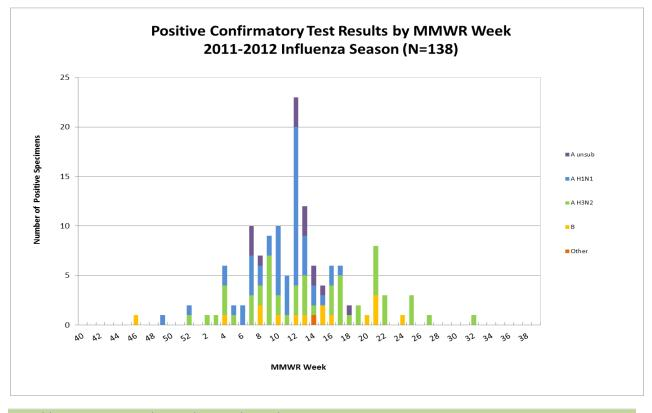


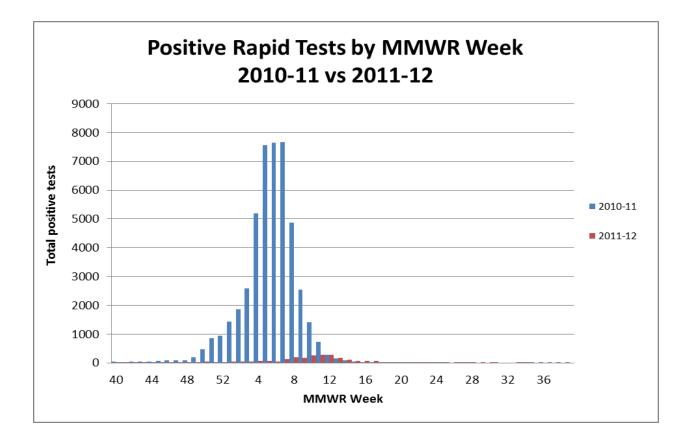
Positive confirmatory influenza test results* Cumulative (10/2/11–8/25/12)					
	BOL	Other clinical labs			
Number of specimens tested	187	NA			
Number of positive tests	100	38			
Influenza A unsubtyped		16			
Influenza A H1N1	38	11			
Influenza A H3N2 <sup>†</sup>	49	7			
Influenza B	13	2			
Other**		2			

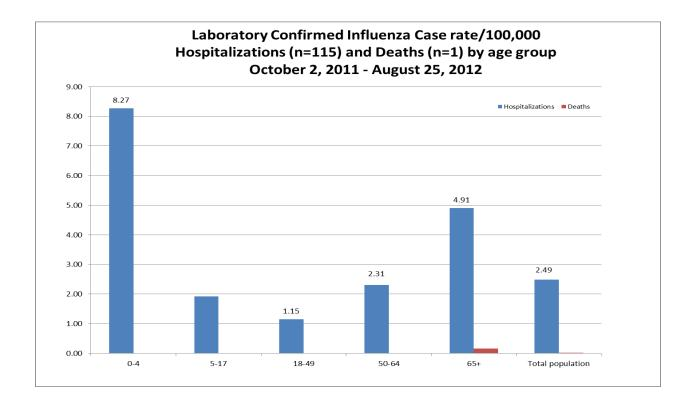
\*Includes culture, PCR, DFA, IFA

<sup>†</sup> Indicates seasonal influenza. No cases of variant influenza H3N2 (H3N2v) have been identified in SC.

\*\*Includes one unknown and one influenza A & B coinfection







http://www.scdhec.gov/health/disease/acute/flu.htm

4 | Page