

Flu Watch

Summer Edition

MMWR Week 39 September 23-September 29, 2012

South Carolina Department of Health and Environmental Control Division of Acute Disease Epidemiology

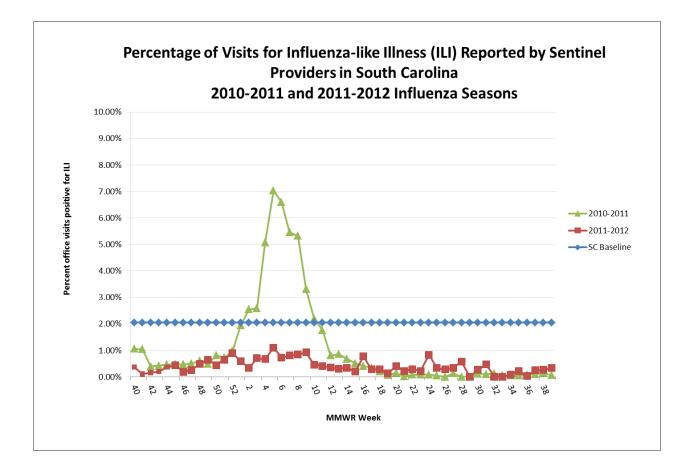
| Summary1 |
|---------------------------------|
| ILINet2 |
| Positive Confirmatory Tests3 |
| Positive rapid tests4 |
| Hospitalizations and deaths4 |
| |

Current influenza activity level: SPORADIC

All data are provisional and may change as new reports are received.

ILI Activity, Positive Confirmatory Tests, Influenza Associated Hospitalizations and Deaths, and Positive Rapid Tests

| | Previous week | Current week | | Cumulative (10/2/11-9/29/12) |
|--|------------------|-----------------|------------|---------------------------------|
| Visits for ILI to ILINet providers (%) | .27 | .33 | ▲ .06 | NA |
| Positive confirmatory tests | 0 | 4 | ▲ 4 | 142 |
| Lab confirmed flu hospitalizations | 0 | 1 | A 1 | 117 |
| Lab confirmed flu deaths | 0 | 0 | 0 | 1 |
| Positive rapid tests | 22 | 17 | ▼ 5 | 2638 |



ILI Percentage by Geographic Region

| Geographic Region | ILI % | # of Reporters |
|----------------------|-------|-------------------|
| Upstate-Regions 1 -2 | .29 | 5 |
| Midlands-Regions 3-5 | .34 | 5 |
| Coastal-Regions 6-8 | NA | 0 |

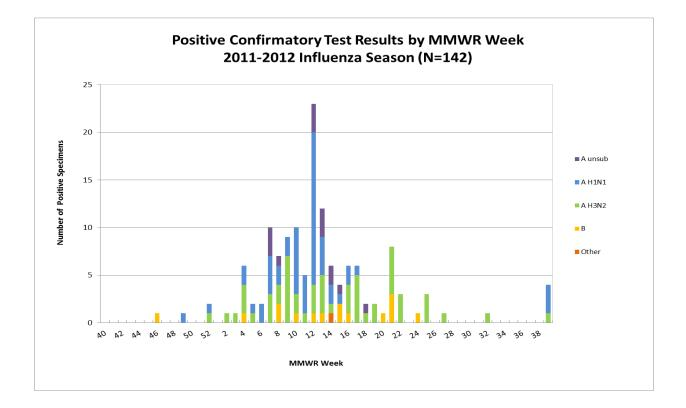


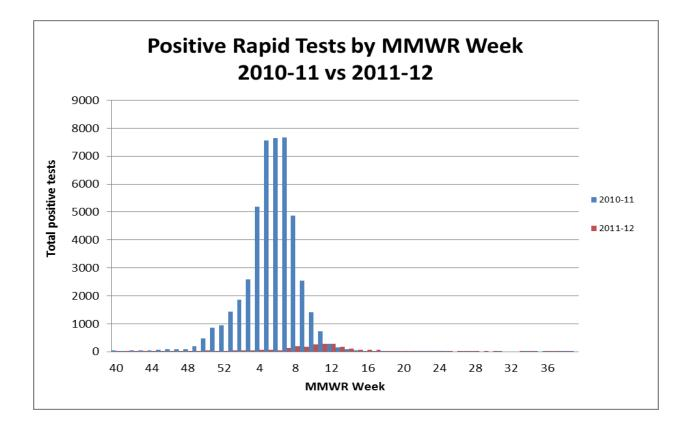
| Positive confirmatory influenza test results* Cumulative (10/2/11–9/29/12) | | | | | |
|---|-----|---------------------|--|--|--|
| | BOL | Other clinical labs | | | |
| Number of specimens tested | 206 | NA | | | |
| Number of positive tests | 103 | 39 | | | |
| Influenza A unsubtyped | | 16 | | | |
| Influenza A H1N1 | 41 | 11 | | | |
| Influenza A H3N2 [†] | 49 | 8 | | | |
| Influenza B | 13 | 2 | | | |
| Other** | | 2 | | | |

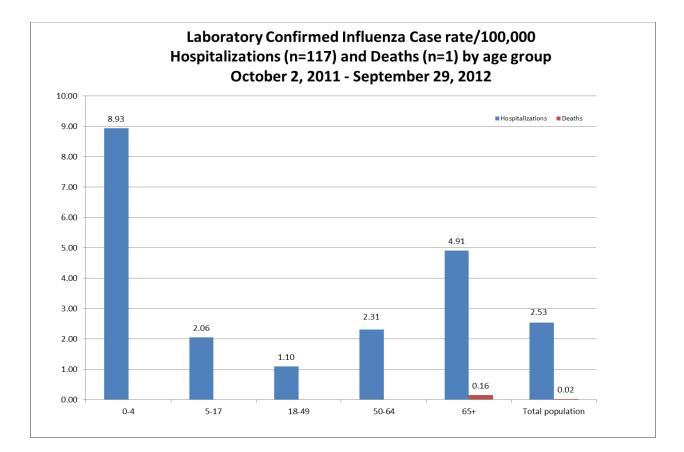
*Includes culture, PCR, DFA, IFA

[†] Indicates seasonal influenza. No cases of variant influenza H3N2 (H3N2v) have been identified in SC.

**Includes one unknown and one influenza A & B coinfection







http://www.scdhec.gov/health/disease/acute/flu.htm

4 | Page