

South Carolina Department of Health and Environmental Control Division of Acute Disease Epidemiology Week Ending October 12, 2013 (MMWR Week 41)

All data are provisional and may change as more reports are received.

MMWR Week 41 at a Glance:

Influenza Activity Level: LOCAL

Note: Activity level definitions are found on page 14

ILI Activity Status (South Carolina baseline is 2.05%*): The state ILI percentage was .28%. These data reflect reports from 13 (40.6%) providers.

SC Viral Isolate and RT-PCR Activity: Three positive specimens were reported. Since 9/29/13, five positive specimens have been reported.

Positive Rapid Flu Test Activity: Forty positive rapid tests were reported. Since 9/29/13, 86 positive rapid tests have been reported.

Hospitalizations: Seven lab confirmed hospitalizations were reported. Since 9/29/13, 7 lab confirmed hospitalizations have been reported.

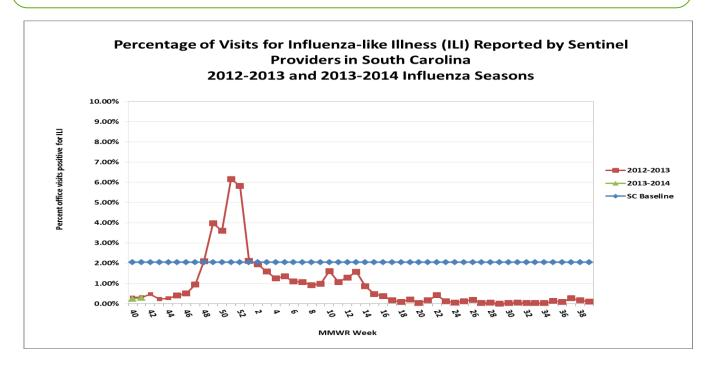
Deaths: No lab confirmed deaths were reported.

In this issue:	
I. ILINet	2
II. Virologic surveillance	5
III. Rapid antigen tests	8
IV. Hospitalizations and deaths	9
V. Syndromic surveillance	10
VI. Activity level definitions	13
VII. SC influenza surveillance components	14

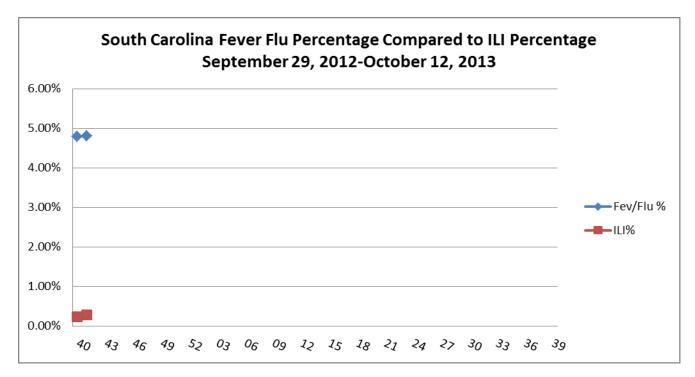
Summary of ILI Activity, Positive Confirmatory Tests, and Influenza Associated Hospitalizations and Deaths Change from Current Previous week previous week week Percent of ILI visits reported by ILINet providers .28% .23% ▲ .05% 4.80% 4.79% Percent of fever-flu ER visits reported by hospitals ▲ .01% 3 2 Number of positive confirmatory tests **▲** 1 Number of lab confirmed flu hospitalizations 7 0 Number of lab confirmed flu deaths 0 0 0

I. ILINet Influenza-Like Illness Surveillance

During the most recent MMWR week, .28% of patient visits to SC ILINet providers were due to ILI. This is below the state baseline **(2.05%)**. This ILI percentage compares to .32 % this time last year. Reports were received from providers in 11 counties, representing all 4 regions. The statewide percentage of ER visits with fever-flu syndrome was 4.80%.



*The SC baseline is the mean percentage of patient visits for ILI during non-influenza weeks (weeks when percent of positive lab tests was below 20%) for the previous three seasons plus two standard deviations.

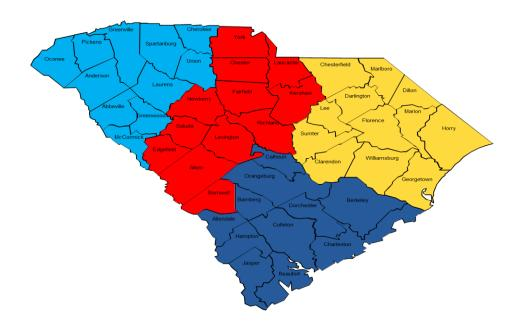


^{*}Only includes hospitals participating in SC syndromic surveillance

Influenza-Like Illness Reported by Sentinel Providers October 6, 2013 – October 12, 2013

County	ILI %	County	ILI %
Abbeville		Greenwood	NR
Aiken	0%	Hampton	NR
Allendale		Horry	NR
Anderson	0%	Jasper	NR
Bamberg		Kershaw	NR
Barnwell		Lancaster	
Beaufort	NR	Laurens	NR
Berkeley	6.77%	Lee	
Calhoun		Lexington	NR
Charleston	NR	Marion	
Cherokee		Marlboro	
Chester		McCormick	0%
Chesterfield		Newberry	
Clarendon		Oconee	
Colleton		Orangeburg	
Darlington		Pickens	0%
Dillon	NR	Richland	.07%
Dorchester	NR	Saluda	0%
Edgefield		Spartanburg	0%
Fairfield		Sumter	NR
Florence	.46%	Union	
Georgetown	NR	Williamsburg	
Greenville	.09%	York	0%

NR: No reports received ---: No enrolled providers



^{*}County ILI percentages are affected by the number of reporting providers within that county.

Positive confirmatory influenza test results* Current MMWR Week (10/6/13 – 10/12/13)

	BOL	Other clinical labs
Number of specimens tested	1	-
Number of positive specimens	0	3
Influenza A unsubtyped		
Influenza A H1N1		2
Influenza A H3N2		
Influenza B		1
Other		
7 1 1 DF	inon nei trei	

Includes culture, RT-PCR, DFA, and IFA

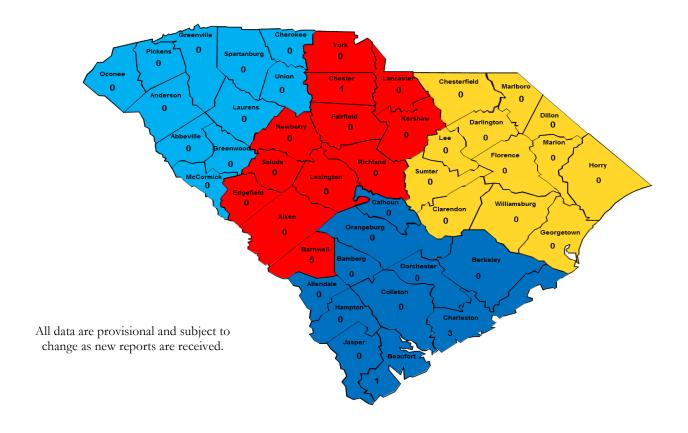
For the current MMWR reporting week, three positive specimens were reported.

Positive confirmatory influenza test results* Cumulative (09/29/13 – 10/12/13)						
	BOL	Other clinical labs				
Number of specimens tested	4	NA				
Number of positive specimens	2 (50%)	3				
Influenza A unsubtyped						
Influenza A H1N1	2 (100%)	2 (66.7%)				
Influenza A H3N2						
Influenza B		1 (33.3%)				
Other						
Includes culture,	RT-PCR, DFA, and	i ifa				

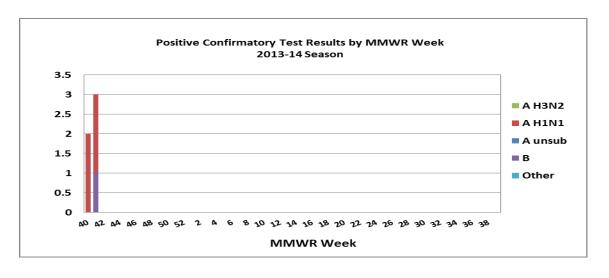
Positive Confirmatory Tests by County Current Week 10/6/13 – 10/12/13

County	Positive Tests	County	Positive Tests	County	Positive Tests
Abbeville		Dillon		Marion	
Aiken		Dorchester		Marlboro	
Allendale		Edgefield		McCormick	
Anderson		Fairfield		Newberry	
Bamberg		Florence		Oconee	
Barnwell		Georgetown		Orangeburg	
Beaufort		Greenville		Pickens	
Berkeley		Greenwood		Richland	
Calhoun		Hampton		Saluda	
Charleston	2	Horry		Spartanburg	
Cherokee		Jasper		Sumter	
Chester	1	Kershaw		Union	
Chesterfield		Lancaster		Williamsburg	
Clarendon		Laurens		York	
Colleton		Lee		Unknown	
Darlington		Lexington			

Map of Positive Confirmatory Tests by County Cumulative 09/29/13 – 10/12/13



	A					3-10/12/13			P		TT *
	A H1N1	A H3N2	В	A Unsub	Unk		A H1N1	A H3N2	В	A Unsub	Unk
				U	pstate						
Abbeville					Î	McCormick					
Anderson						Oconee					
Cherokee						Pickens					
Greenwood						Spartanburg					
Greenville						Union					
Laurens											
				M	idlands	3					
Aiken						Lancaster					
Barnwell						Lexington					
Chester	1					Newberry					
Edgefield						Richland					
Fairfield						Saluda					
Kershaw						York					
				Pe	ee Dee						
Chesterfield						Horry					
Clarendon						Lee					
Darlington						Marion					
Dillon						Marlboro					
Florence						Sumter					
Georgetown						Williamsburg					
				Low	Count	try					
Allendale						Colleton					
Bamberg						Dorchester					
Beaufort	1					Hampton					
Berkeley						Jasper					
Calhoun						Orangeburg					
Charleston	2		1			0 0					

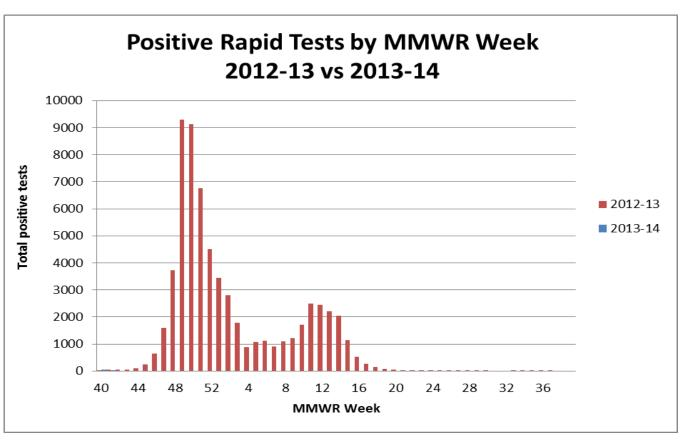


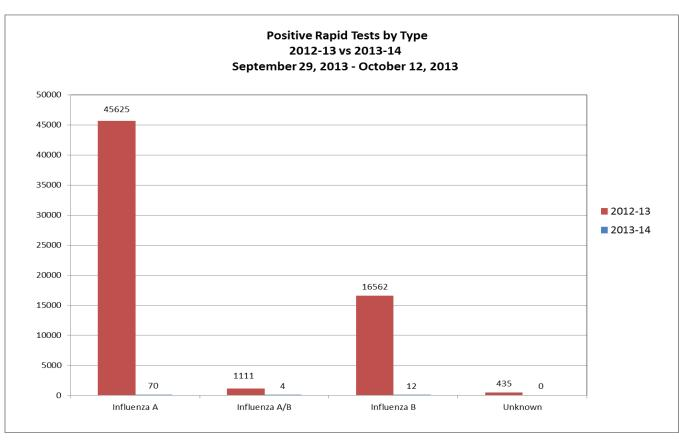
III. Positive Rapid Antigen Tests

For the current MMWR reporting week, 40 positive rapid antigen tests were reported. Of these, 35 were influenza A, 1 was influenza A/B, and 4 were influenza B. This compares to 46 this time last year.

Positive Rapid Flu Tests by County Current Week 10/6/13 – 10/12/13)								
County	Positive Tests	County	Positive Tests	County	Positive Tests			
Abbeville		Dillon		Lexington				
Aiken		Dorchester	7	Marion				
Allendale		Edgefield		Marlboro				
Anderson		Fairfield		McCormick				
Bamberg		Florence	4	Newberry				
Barnwell		Georgetown		Oconee	1			
Beaufort		Greenville	1	Orangeburg				
Berkeley		Greenwood		Pickens				
Calhoun		Hampton		Richland	4			
Charleston	17	Horry		Saluda				
Cherokee		Jasper		Spartanburg				
Chester		Kershaw	2	Sumter				
Chesterfield	1	Lancaster		Union				
Clarendon	1	Laurens		Williamsburg				
Colleton	1	Lee		York				
Darlington	1							

Positive Rapid Flu Tests by County and Type Cumulative (9/29/13 – 10/12/13)														
County	A	A/B	В	Unk/ Other	County	A	A/B	В	Unk/ Other	County	A	A/B	В	Unk/ Other
Abbeville					Dillon					Lexington	1			
Aiken	1				Dorchester	11				Marion				
Allendale					Edgefield					Marlboro				
Anderson					Fairfield					McCormick				
Bamberg					Florence	3		4		Newberry	1		1	
Barnwell					Georgetown					Oconee			1	
Beaufort	3				Greenville	3	1			Orangeburg				
Berkeley					Greenwood					Pickens	1			
Calhoun					Hampton					Richland	6		2	
Charleston	28	1			Horry	3	1	1		Saluda				
Cherokee					Jasper					Spartanburg				
Chester	1				Kershaw	3		1		Sumter				
Chesterfield	1				Lancaster	1				Union				
Clarendon		1			Laurens					Williamsburg				
Colleton	1				Lee					York	3			
Darlington	1													



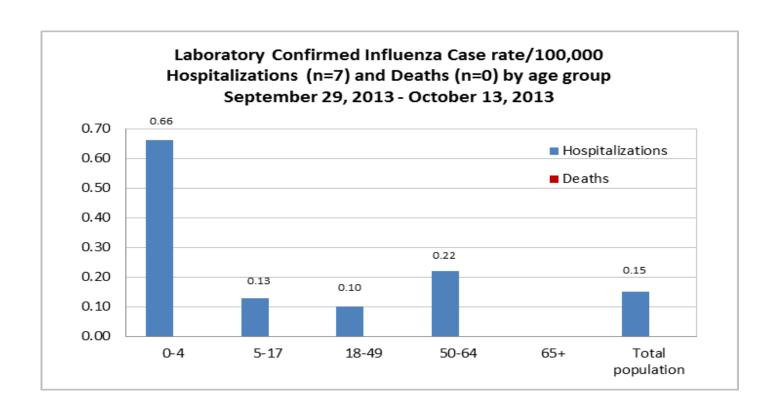


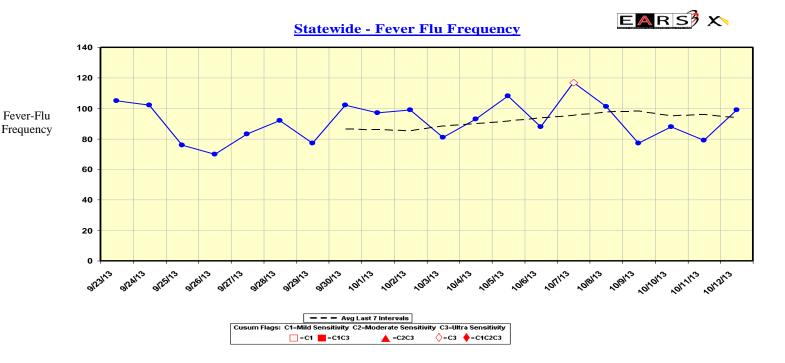
IV. Influenza hospitalizations and deaths

For the current MMWR reporting week, 7 lab confirmed influenza hospitalizations were reported. No lab confirmed influenza deaths were reported.*

	Total number*						
Number of Reporting	46						
Hospitals (Current week)							
	Current MMWR Week (10/6/13-10/12/13)	Cumulative (since 09/29/13)					
Hospitalizations	7	7					
Deaths	0	0					

^{*} Lab confirmation for hospitalizations and deaths includes culture, PCR, DFA, IFA, and rapid test.





Cumulative Sums Analysis (CUSUM):

C1 = Flags because of sharp rise in counts from 1 day to the next

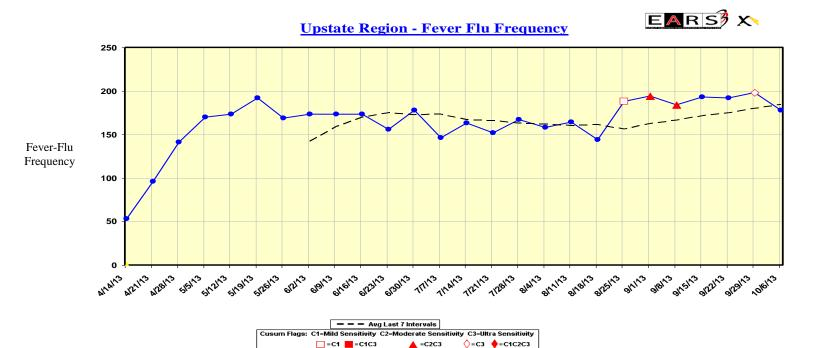
C2 = Flags because of aberrant, initial, rapid rise in counts and peak in counts

C3 = Flags because of a gradual rise in counts over a short time

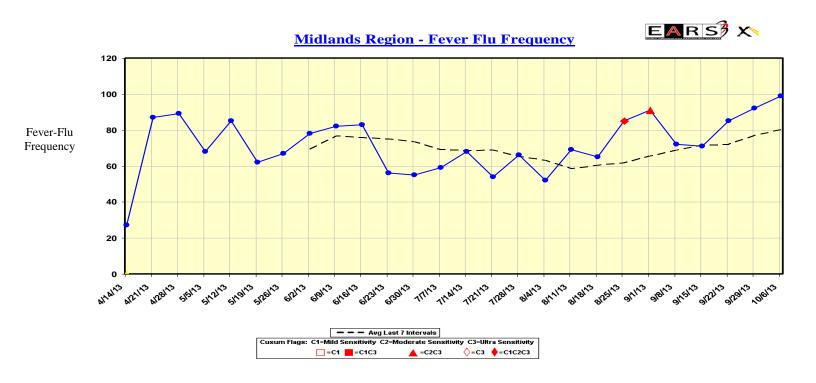
The SC Statewide Fever-Flu Syndrome graph above illustrates the <u>daily</u> counts of hospital emergency department (ED) visits with an Influenza-like Illness (ILI) for the past 21 days. A total of <u>22 hospital</u> facilities are reporting to the SC-DARTS system. These 22 include: AnMed Health (Upstate Region); Self Regional (Upstate Region); Oconee Medical Center (Upstate Region); Palmetto Health Alliance (Upstate and Midlands Regions); Greenville Hospital System (Upstate Region); Kershaw Health (Midlands Region); McLeod Health (Pee Dee Region); Elgin Urgent Care (Midlands Region); Medical University of South Carolina (Low Country Region); Roper (Low Country Region); St. Francis (Low Country Region); Trident (Low Country Region); Colleton (Low Country Region); Hampton Regional (Low Country Region); and Mount Pleasant (Low Country Region).

Statewide CUSUM Flag Alerts Description:

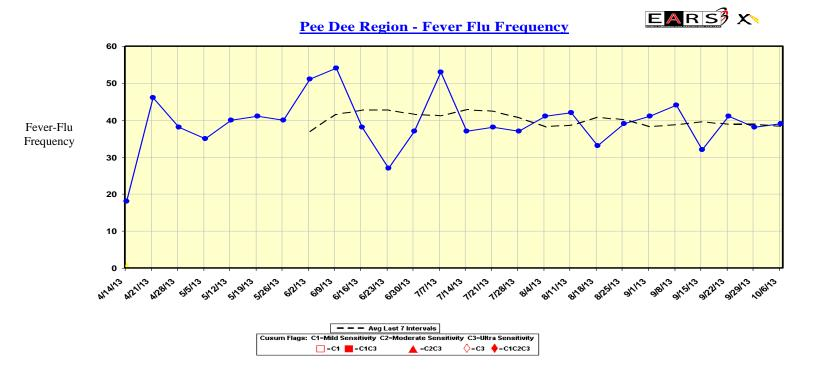
There was a C3 flag on 10/7/13. After investigation, no commonalities were found. Below are the fever-flu syndrome graphs by Region for the past 180 days (weekly interval).



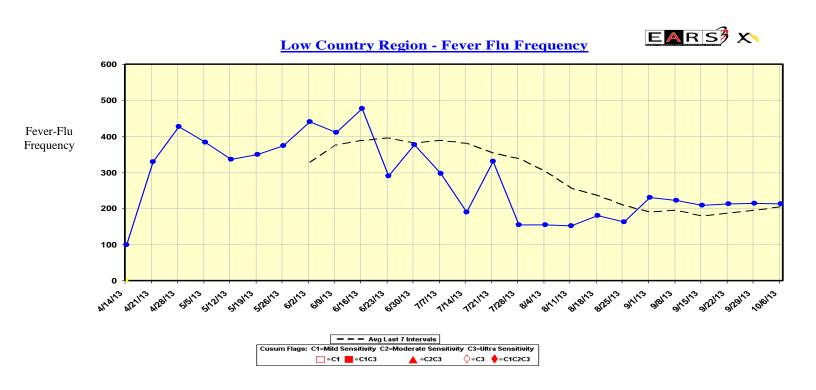
Upstate Region Hospitals (# of Facilities): AnMed Health (3); Self-Regional (1); Oconee Medical Center (1); Greenville Hospital System (4); Palmetto Health Easley (1)



Midlands Region Hospitals (# of Facilities): Palmetto Health Baptist (1); Palmetto Health Richland (1); Kershaw Health (1); Elgin Urgent Care (1)



Pee Dee Region Hospitals (# of Facilities): McLeod Health (1)



Low Country Region Hospitals (# of Facilities): Medical University of South Carolina (1); Roper (1); St. Francis (1); Trident (1); Hampton Regional (1); Colleton (1); Mount Pleasant (1);

VI. Influenza activity levels

Activity Level	ILI activity/Outbreaks		Laboratory data			
No activity	Low	And	No lab confirmed cases			
	Not increased	And	Isolated lab-confirmed cases			
Sporadic			OR			
	Not increased	And	Lab confirmed outbreak in one institution			
	Increased ILI in 1 region; ILI activity in other regions is not increased	And	Recent (within the past 3 weeks) lab evidence of influenza in region with increased ILI			
			OR			
Local	2 or more institutional outbreaks (ILI or lab confirmed) in 1 region; ILI activity in other regions is not increased	And	Recent (within the past 3 weeks) lab evidence of influenza in region with the outbreaks; virus activity is no greater than sporadic in other regions			
	Increased ILI in 2-3 regions	And	Recent (within the past 3 weeks) lab confirmed influenza in the affected regions			
Regional	OR					
	Institutional outbreaks (ILI or lab confirmed) in 2-3 regions	And	Recent (within the past 3 weeks) lab confirmed influenza in the affected regions			
Widespread	Increased ILI and/or institutional outbreaks (ILI or lab confirmed) in at least 4 of the regions	And	Recent (within the past 3 weeks) lab confirmed influenza in the state.			

VII. South Carolina Influenza Surveillance Components

South Carolina influenza surveillance consists of mandatory and voluntary reporting systems for year-round influenza surveillance. These networks provide information on influenza virus strain and subtype and influenza disease burden.

Mandatory Reporting

Positive confirmatory test reporting

Positive influenza culture, PCR, DFA, and IFA results from commercial laboratories should be reported to DHEC within 7 days electronically via CHESS or using a DHEC 1129 card.

Positive rapid antigen test reporting

Summary numbers of positive rapid influenza tests and influenza type identified should be sent to the Uregional U health department by fax or email before noon on Monday for the preceding week.

Influenza death reporting

Lab confirmed influenza deaths in adults should be reported to DHEC within 7 days. Lab confirmed influenza deaths in children under age 18 should be reported within 24 hours. These include results from viral culture, PCR, rapid flu tests, DFA, IFA or autopsy results consistent with influenza. Hospitals should report deaths to their regional health department by noon on Monday for the preceding week.

Influenza hospitalizations

DHEC requires weekly submission of laboratory confirmed influenza hospitalizations. Hospitals should report these to their <u>regional</u> health department by noon on Monday for the preceding week.

For additional information about ILINet or to become an ILINet provider, contact the Acute Disease Epidemiology influenza surveillance coordinator at springcb@dhec.sc.gov.

Voluntary Networks

<u>Influenza-Like Illness (ILINet) Sentinel Providers</u> Network

ILINet focuses on the number of patients presenting with influenza-like symptoms in the absence of another known cause. ILI is defined as fever (temperature of U≥U100°F) plus a cough and/or a sore throat in the absence of another known cause. Providers submit weekly reports to the CDC of the total number of patients seen in a week and the subset number of those patients with ILI symptoms by age group.

South Carolina Disease Alerting, Reporting & Tracking System (SC-DARTS)

SC-DARTS is a collaborative network of syndromic surveillance systems within South Carolina. Currently our network contains the following data sources: SC Hospital Emergency Department (ED) chief-complaint data, Poison Control Center call data, Over-the-Counter (OTC) pharmaceutical sales surveillance, and CDC's BioSense Biosurveillance system. The hospital ED syndromic surveillance system classifies ED chief complaint data into appropriate syndrome categories (ex: Respiratory, GI, Fever, etc.). These syndrome categories are then analyzed using the cumulative sum (CUSUM) methodology to detect any significant increases. Syndromic reports are distributed back to the hospital on a daily basis.

To join the SC-DARTS system or for more information, please contact: Alecia Alianell at 803-898-0269 or alianeat@dhec.sc.gov.