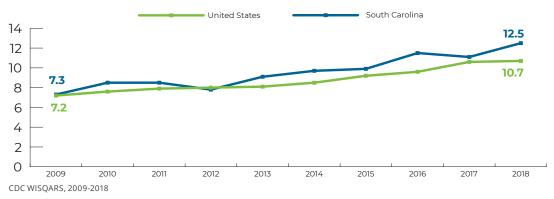


Youth Suicide in South Carolina

Suicide is a serious and preventable public health problem. However, suicide rates among youth ages 10-24 years old have continued to increase nationally and within South Carolina.

Adolescent and Young Adult Suicide Deaths Among Those Aged 10-24

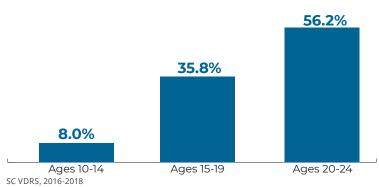
Rate per 100,000 population



YOUTH SUICIDE BY DEMOGRAPHICS

Adolescent and Young Adult Suicide by Age Group

Percent



died by suicide in South Carolina from 2016-2018.

Youth suicides occurred most frequently among young adults aged 20-24.

are males

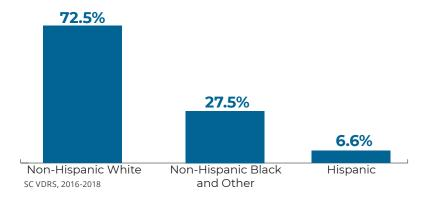


are females

Most youth suicide deaths were among males while most emergency department (ED) visits and hospitalizations for suicide attempts were among females.

Adolescent and Young Adult Suicide by Race/Ethnicity Percent

2x as many non-Hispanic White youths died by suicide compared to youths from other races combined from 2016-2018.



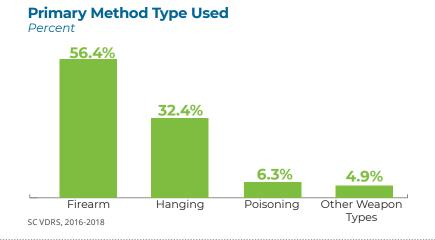
INCIDENT CHARACTERISTICS OF YOUTH SUICIDE

Suicide Death Locations

Died at Home
Died at Hospital/ED
Died Elsewhere

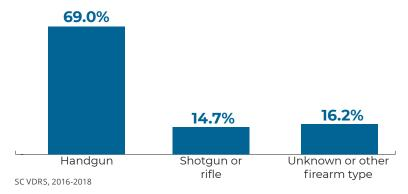
About **one half** of youth suicide victims died at home.

Firearms were the most common weapon used in youth suicides, accounting for **56.4%** of youth suicide deaths.



Type of Firearm Used to Inflict Injury

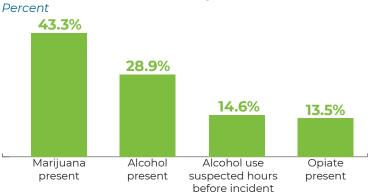
Percent



69.0% of youths used a handgun, making them the most common type of firearm used in youth suicide deaths with firearms.

Of youths tested, **43.3%** of youth suicide victims had marijuana present, and **28.9%** had alcohol present. **14.6%** were suspected to have used alcohol hours before the incident.



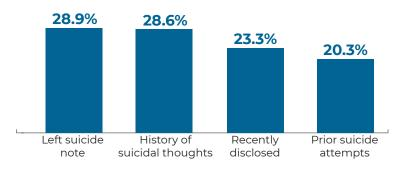


SC VDRS, 2016-2018

YOUTH SUICIDE BY PRECIPITATING CIRCUMSTANCES

Suicide History and Disclosures

Percent



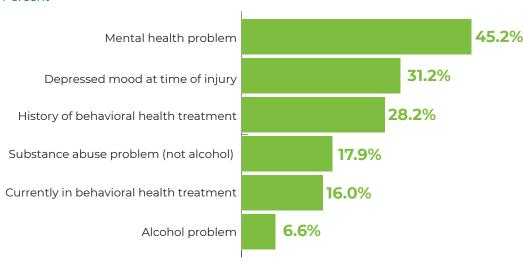
20.3% of youth suicide victims previously attempted suicide and more than ¼ had a history of suicidal thoughts.

SC VDRS, 2016-2018

Mental Health and Substance Use

Percent

45.2% of youth suicide victims had a previously diagnosed mental health problem such as depression or anxiety.



SC VDRS, 2016-2018

Circumstances Leading to Suicides Among Youth Aged 10–24Percent

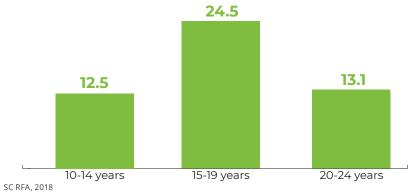
Intimate relationship problem 25.6% 20.9% Any crisis 19.6% Argument preceded injury 12.6% Family relationship problem 8.3% Job problem Non-suicide death of friend or family member 8.0% 8.0% School problem Physical health problem 6.6% Recent criminal legal problem 6.6% Financial problem 4.6% Relationship problem with friend or associate 4.6%

The most common problem prior to a youth suicide was an intimate relationship problem.

NONFATAL YOUTH SUICIDE ED VISITS & HOSPITALIZATIONS

Nonfatal Youth Suicide Emergency Department Visits

Rate per 100,000 population

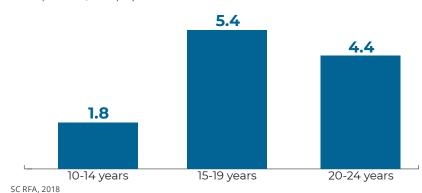


24.5 youths aged 15–19 per 100,000 visited the emergency room for attempted suicide in 2018.

Nonfatal Youth Suicide Hospitalizations

Rate per 100,000 population

5.4 youths aged 15-19 per 100,000 were hospitalized for attempted suicide in 2018.



\$16,262,244
Emergency Department Visits



\$9,402,271

Total charges for attempted youth suicide totaled over **25 million** in emergency department visits and hospitalizations in 2018.

DATA CONSIDERATIONS/LIMITATIONS SCVRDS

The SC Violent Death Reporting System (SC VDRS) combines data from various sources to identify known stressors and events that have contributed to the suicide of youth in our state.

- SCVDRS data includes all youth ages 10-24 who fatally injured themselves within South Carolina whether
 they were South Carolina residents or not. South Carolina resident youth who fatally injured themselves
 outside of South Carolina are not included in this report.
- Known circumstances leading to the suicide event are subject to the knowledge of family members, friends, and others who report to coroners and law enforcement during investigations.
- Youth who died by suicide may differ by demographic profile, circumstances, or use of methods from youth who survived a suicide attempt.

SOURCES: