Suicide

and Self-Inflicted Injuries in South Carolina

2018 DATA

White males age 45 to 64 are the most at-risk group

SUICIDE RATES AT A GLANCE





In the United States, South Carolina ranks 27th in the nation in suicide rates, 18th in teen suicides ages 12-19, and 29th in drug-related suicides. Suicide is the 11th leading cause of death in the state.

The South Carolina suicide rate is 51% higher than the Healthy People 2020 target and 8% higher than the national rate.



2x

The suicide rate in SC has increased by 18% in ten years (2009–2018). The number of suicide deaths have increased 33% in ten years (2009–2018).

Suicide deaths **have doubled since 1999** from 419 to 811 statewide.

THE IMPACT OF SELF-INFLICTED INJURIES



Every day in South Carolina, two people die by suicide, nine visit the Emergency Department, and five are admitted to the hospital for intentional self-harm injuries.



Hospital and ED charges for self-inflicted injuries in 2018 included:

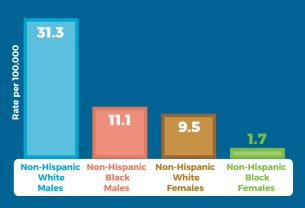
- \$74.8 million in Hospital Inpatient
- \$18.7 million in ED charges.

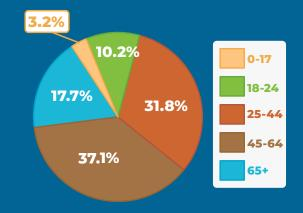
This report was supported by Cooperative Agreement number 6 NU17CE924943-01-01 from the Centers for Disease Control and Prevention. The findings and conclusions in this report are those of the author(s) and do not necessarily represent the official position of the Centers for Disease Control and Prevention.

SOUTH CAROLINA BY THE NUMBERS

Suicide by Sex and Race 2014–2018

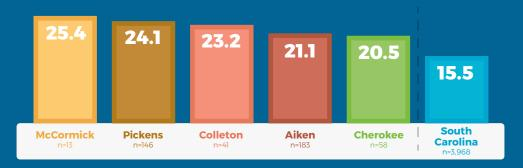
Suicide by Age 2014-2018



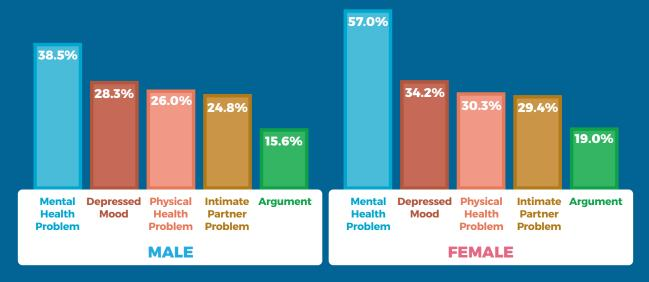


Counties with Highest Suicide Death Rates (2014-2018)

(Highest combined 5-year Suicide rate per 100,000 population)



Most Common Circumstances Related to Suicide (2016-2018)



scdhec.gov

Data Sources:

- \cdot WISQARS Web-based Injury Statistics Query and Reporting System
- $\cdot \, \mathsf{SCDHEC} \,\, \mathsf{Vital} \,\, \mathsf{Records} \, \mathsf{-} \,\, \mathsf{South} \,\, \mathsf{Carolina} \,\, \mathsf{Department} \,\, \mathsf{of} \,\, \mathsf{Health} \,\, \mathsf{and} \,\, \mathsf{Environmental} \,\, \mathsf{Control} \,\, \mathsf{Vital} \,\, \mathsf{Records} \,\, \mathsf{-} \,\, \mathsf{Control} \,$
- · SCVDRS South Carolina Violent Death Reporting System
- RFA Hospital Discharge Data South Carolina Revenue and Fiscal Affairs Office Hospital Discharge Data



